

Traumatic Brain Injuries and Postconcussive Syndrome



Disclosure

No planner, presenter or content expert has a conflicting interest affecting the delivery of this continuing education activity. Optum does not receive any commercial advantage nor financial remittance through the provided continuing education activities.

Medical disclaimer

Medicine is an ever-changing science. As new research and clinical experience broaden our knowledge, new treatment options and approaches are developed. The authors have checked with sources believed to be reliable in their efforts to provide information that is complete and generally in accord with the standards accepted at time of publication.

However, in view of the possibility of human error or changes in medical sciences, neither Optum nor any other party involved in the preparation or publication of this work warrants the information contained herein is in every respect accurate or complete, and are not responsible for errors or omissions or for the results obtained from the use of such information. Readers are encouraged to confirm the information contained herein with other sources.

This educational activity may contain discussion of published and/or investigational uses of agents that are not approved by the Food and Drug Administration (FDA). We do not promote the use of any agent outside of approved labeling. Statements made in this presentation have not been evaluated by the FDA.

Disclaimer

The display or graphic representation of any product or description of any product or service within this presentation shall not be construed as an endorsement of that product by the presenter or any accrediting body. Rather, from time to time, it may facilitate the learning process to include/use such products or services as a teaching example.

Accreditation of this continuing education activity refers to recognition of the educational activity only and does not imply endorsement or approval of those products and/or services by any accrediting body.

CE credits for this course are administered by the CEU Institute. If you have any issues or questions regarding your credits, please contact rosters@ceuinstitute.net.

Optum

Presenter



Dr. Robert Hall Corporate Medical Director

As Corporate Medical Director, Dr. Robert Hall advises our clients and employees on evidence-based clinical and rehabilitation best practices that optimize our pharmacy, home health, and durable medical equipment programs. His passion is to promote better outcomes using a holistic and patient-centered approach for the care of injured persons. Additionally, he offers counsel on our processes and procedures to help identify and reduce prescription medication misuse and abuse.

A practicing, board-certified physical medicine and rehabilitation physician, Dr. Hall has treated patients in private practice, private and state-run hospitals, and outpatient clinic settings. He has been the medical director of two acute inpatient rehabilitation centers in central Ohio. His areas of expertise include traumatic brain injury, spinal cord injury, amputation, and general rehabilitation. He is also board certified in electromyography.

After receiving his Bachelor of Science (cum laude) in Electrical Engineering at The Ohio State University, he continued with his medical school training and served as chief resident in physical medicine and rehabilitation at the university's medical center. He has been awarded the distinction of "Best Doctors in America[®]" since 2009.

Learning objectives

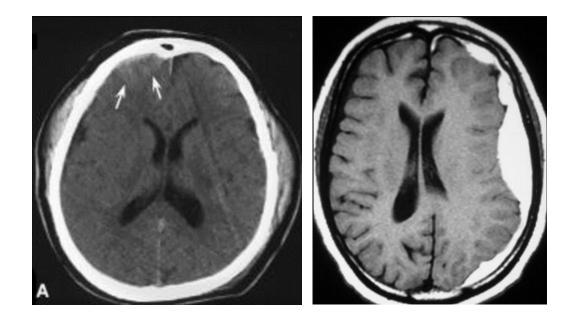
- Understand the causes and prevention of concussion and other traumatic brain injuries (TBIs).
- Discuss the classification systems and terms used to describe TBI severity.
- Understand the potential symptoms associated with TBI.
- Describe the initial evaluation of TBI and its treatment course.
- Review the discharge planning needs and long-term outcomes associated with traumatic brain injuries.
- Review the long-term outcomes associated with concussion and post-concussive syndrome.
- Discuss the latest research in the early diagnosis and treatment of concussion and other TBIs.

Causes and prevention

of concussion and other traumatic brain injuries

What is a traumatic brain injury?

- Pathophysiology
 - Primary injury: Impact, Immediate intracranial bleeding
 - Secondary injury: Swelling, Neuroinflammatory response
- Differences between traumatic and anoxic brain injuries



Causes and prevention of concussion and TBIs



• Sports



- Seat belts, air bags, not driving while intoxicated
- Harness, helmet, safe surroundings
- Early identification, psychological screening
- Safe surroundings
- Safe technique, helmet

Source: https://www.cdc.gov/traumaticbraininjury/get_the_facts.html

Classification systems and terms

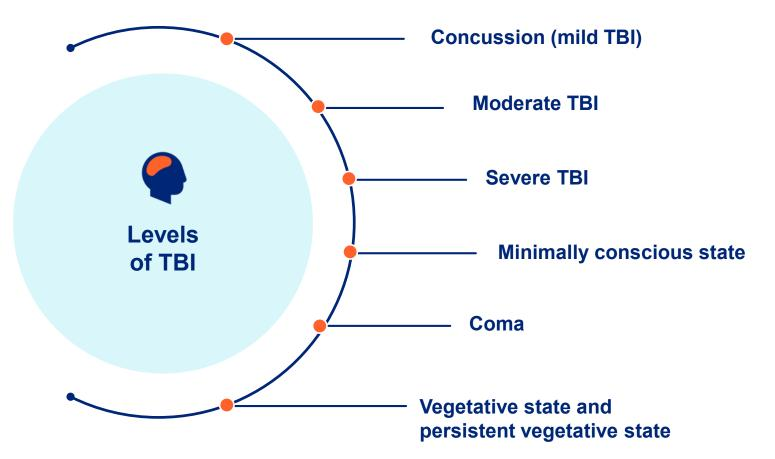
to describe brain injury severity



© 2022 Optum, Inc. All rights reserved.

CE credits are only available for those who qualify during the LIVE version of this webinar held from 2:00-3:00 p.m. ET on 06/08/2022.

TBI Terminology



Differences between concussions and moderate to severe TBIs

- Severity of injuries, i.e., skull fractures, intracranial hemorrhage, etc.
- Duration of symptoms
- No imaging abnormalities with concussions



Glasgow Coma Scale (GCS)

Eye Opening Response Verbal Response Motor Response 4 = Spontaneous 5 = Oriented6 = Obeys commands 3 = To verbal stimuli 4 = Confused5 = Localizes pain2 = To pain3 = Inappropriate words 4 = Withdraws form pain 1 = None2 = Incoherent3 = Flexion to pain or decorticate 2 = Extension to pain or decerebrate 1 = None1 = None



Ranchos Los Amigos Scale

Level I	No response	Level V	Confused inappropriate
Level II	Generalized response	Level VI	Confused appropriate
Level III	Localized response	Level VII	Automatic appropriate
Level IV	Confused-agitated	Level VIII	Purposeful appropriate

Symptoms and abnormalities

based on type and location of brain injury



© 2022 Optum, Inc. All rights reserved.

CE credits are only available for those who qualify during the LIVE version of this webinar held from 2:00-3:00 p.m. ET on 06/08/2022.

Concussion (mild TBI)

No visible abnormalities on imaging studies of the skull and brain

- Skull X-rays
- Head CT
- Brain MRI

Injury does not exceed the following

- Loss of consciousness > 30 minutes
- Post-traumatic amnesia > 24 hours

Initial GCS 13-15

Cuccurullo, Sara J. Physical Medicine and Rehabilitation Board Review. 3rd ed. New York: Demos Medical, 2015. Pages 94-97.



Concussion (mild TBI)

Acute signs and symptoms	Symptoms that may develop	
Disorientation/confusion	Irritability	
 Impaired balance 	Sleep disturbance	
 Increased reaction time 	Fatigue	
 Headache (most common symptom) 	 Depression and/or anxiety 	
 Dizziness 	Concentration problems	
Memory problems		

Cuccurullo, Sara J. Physical Medicine and Rehabilitation Board Review. 3rd ed. New York: Demos Medical, 2015. Pages 94-97.

© 2022 Optum, Inc. All rights reserved.

CE credits are only available for those who qualify during the LIVE version of this webinar held from 2:00-3:00 p.m. ET on 06/08/2022.

Concussion (mild TBI) severity

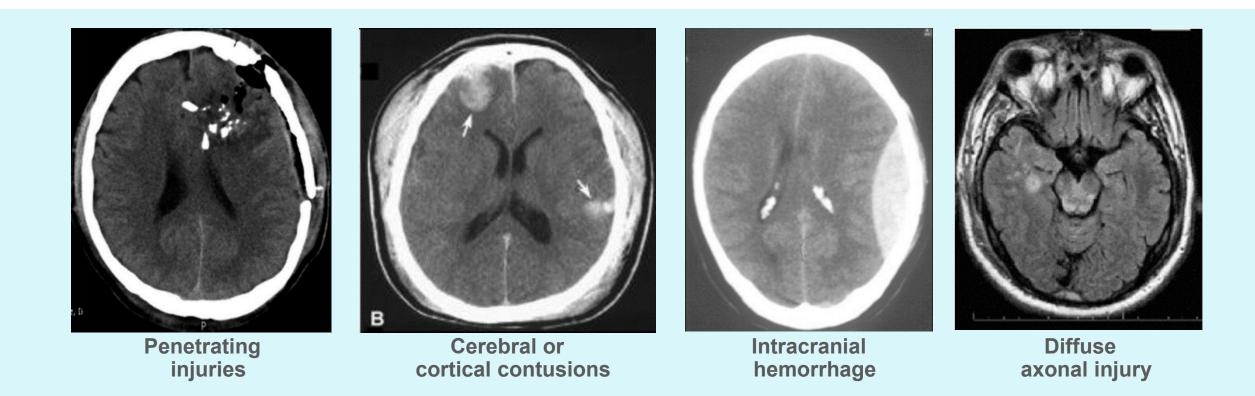
	Grade 1 (Mild)	Grade 2 (Moderate)	Grade 3 (Severe)
Loss of consciousness	No	<1 minute	> 1 minute
Posttraumatic amnesia	<30 minutes	30 minutes to 24 hours	> 24 hours
Symptoms	< 30 minutes	30 minutes to 7 days	>7 days

Cuccurullo, Sara J. Physical Medicine and Rehabilitation Board Review. 3rd ed. New York: Demos Medical, 2015. Pages 94-97.

© 2022 Optum, Inc. All rights reserved.

CE credits are only available for those who qualify during the LIVE version of this webinar held from 2:00-3:00 p.m. ET on 06/08/2022.

Other types of traumatic brain injuries



Penetrating injuries to the brain

Symptoms and abnormalities

- Focal neurologic deficits
- Speech/language abnormalities
- Muscle weakness
- Risk of infection, bleeding and swelling



Source: http://www.onlinejets.org/viewimage.asp?img=JEmergTraumaShock_2011_4_3_395_83871_f2.jpg

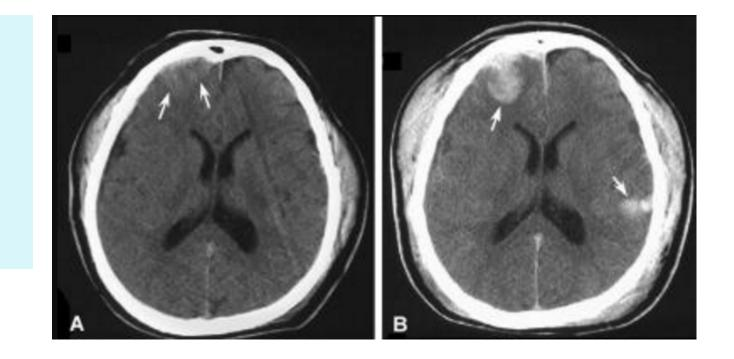
© 2022 Optum, Inc. All rights reserved.

CE credits are only available for those who qualify during the LIVE version of this webinar held from 2:00-3:00 p.m. ET on 06/08/2022.

Cerebral or cortical contusions

Symptoms and abnormalities

- Headache
- Nausea and vomiting
- Confusion and memory loss
- Personality changes

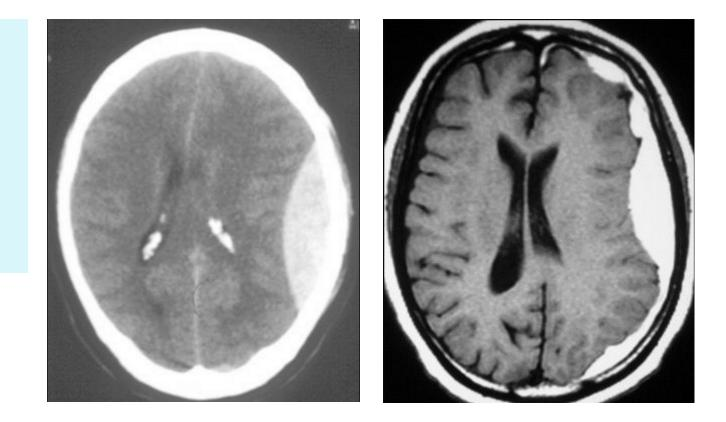


Source: http://img.medscapestatic.com/pi/meds/ckb/97/15097tn.jpg

Intracranial hemorrhage

Symptoms and abnormalities

- Severe headache
- Sudden weakness
- Vision and balance difficulties



Source:

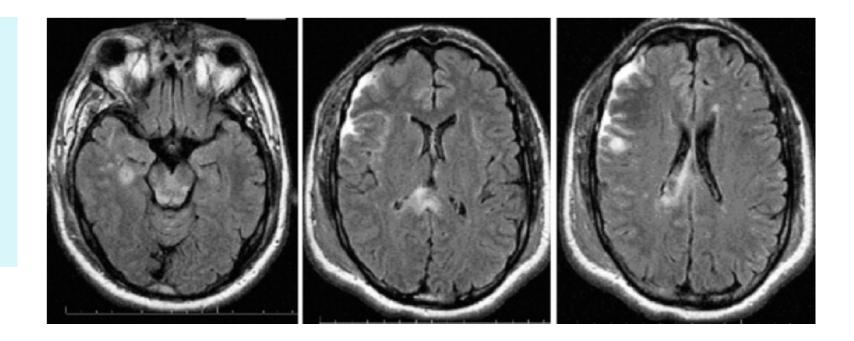
1. http://img.medscapestatic.com/pi/meds/ckb/60/37860tn.jpg 2. http://img.medscapestatic.com/pi/meds/ckb/94/15794tn.jpg



Diffuse axonal injury

Symptoms and abnormalities

- Decreased level of consciousness
- Unconsciousness
- Vegetative state



Source: http://www.sciencedirect.com/topics/page/Diffuse_axonal_injury



Initial evaluation and treatment

of concussion and traumatic brain injuries



Immediate and life-saving interventions

Assess responsiveness

- Level of consciousness
- Memory
- Cognition
- Command following

ABCs

- Airway
- Breathing
- Circulation

Intracranial pressure Other injuries

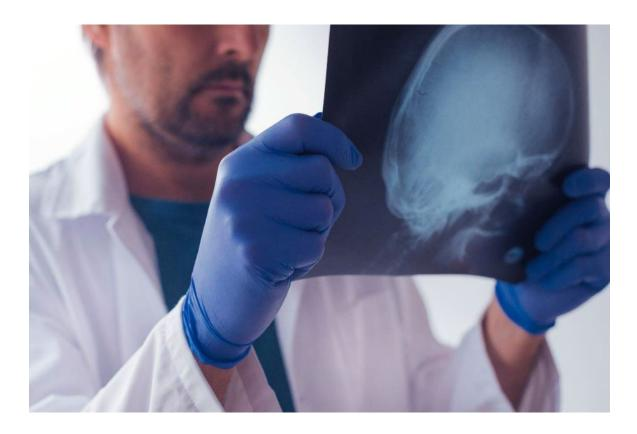
Diagnostic studies

X-ray	Skull fracture
Head CT	Intracranial hemorrhage
Brain MRI	Diffuse axonal injury
Other injuries	 Other fractures (arms, legs, ribs, spine, etc.) Organ injury (heart, lung, liver, spleen, kidney, etc.) Spinal cord injury

Acute hospitalization

Concussions/mild TBI

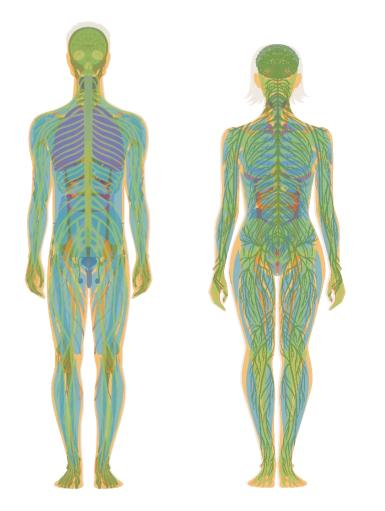
- Emergency room/urgent care evaluation
- Hospitalization not usually required
- Moderate to severe TBI
- Hospitalization
- Sedation
- Agitation control
- Seizure management
- Pain relief
- Mechanical ventilation
- Surgery




Optum

Impact on the body systems

Traumatic brain injuries can affect every major body system





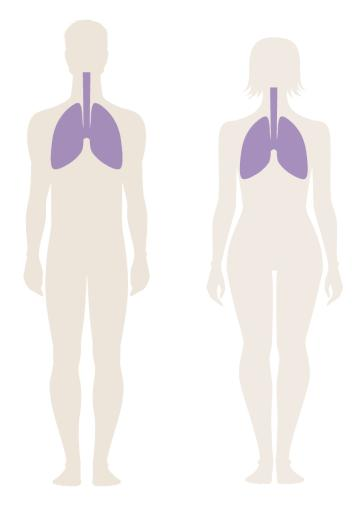


Respiratory system

- Atelectasis
- Pneumonia
 - Aspiration
- Respiratory failure
 - Mechanism
 - Treatments
 - Mechanical ventilation
 - Tracheostomy
- DVT/PE

Medications

- Antibiotics
- Anticoagulants



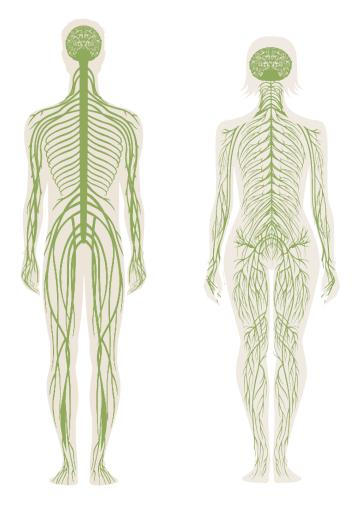
Optum

Nervous system

- Post-traumatic seizures
- Hydrocephalus
- Decreased arousal
- Dysautonomia
- Agitation

Medications

- Anticonvulsants
- Blood pressure medications
- Stimulants
- Antipsychotics



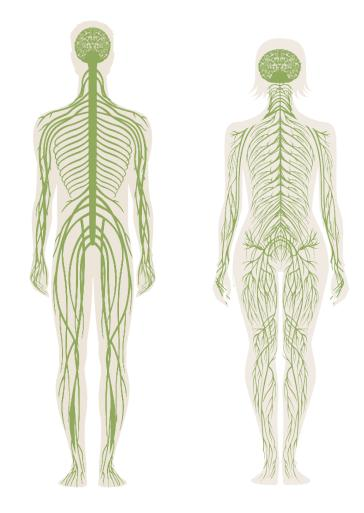
Optum

Nervous system

- Cognitive impairments
 - Personality changes
 - Impulsivity
 - Impaired attention and concentration
 - Decreased memory (Post-traumatic amnesia)
- Psychological impact
 - Depression and anxiety
- Sleeping disorders
- Vision loss and inability to smell

Medications

- Anticonvulsants, stimulants and sedatives
- AChE inhibitors (e.g., donepezil)
- Antidepressants and anxiolytics



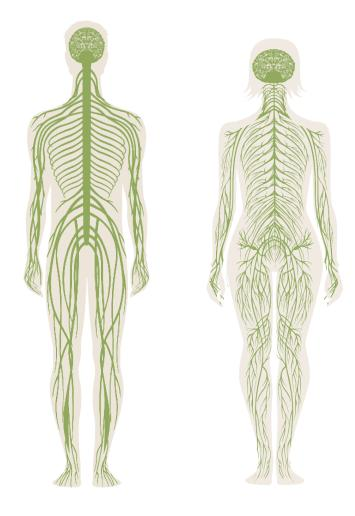
Optum

Nervous system

- Weakness
 - Brain injury
 - Spinal cord injury
 - Peripheral nerve injury
 - Fracture
- Pain
 - Orthopedic
 - Central
 - Visceral

Medications

- Analgesics
- Antidepressants and anticonvulsants



Optum

Skeletal system

- Risk of falls and fractures
- Heterotopic ossification

Medications

- Anti-inflammatories
- Etidronate

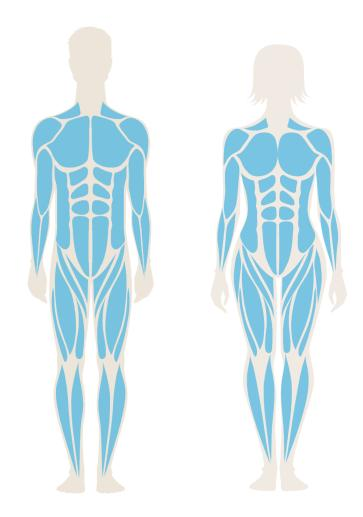
Optum

Muscular system

- Spasticity
- Contractures
- Atrophy
- Debility and deconditioning



- Muscle relaxants
- Botulinum toxin
- Intrathecal baclofen pump



Optum

Cardiovascular system

- Increased risk of heart disease
- Elevated cholesterol
- Decreased HDL
- Increased blood glucose levels

Medications

- Blood pressure medications
- Cholesterol and diabetes
 medications



Optum

© 2022 Optum, Inc. All rights reserved.

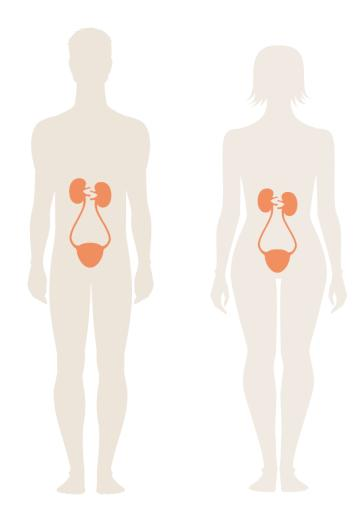
CE credits are only available for those who qualify during the LIVE version of this webinar held from 2:00-3:00 p.m. ET on 06/08/2022.

Urinary system

- Incontinence
- Retention

Medications

- Oxybutynin
- Tamsulosin



Optum

Digestive system

- Incontinence
- Constipation
- Dysphagia

6

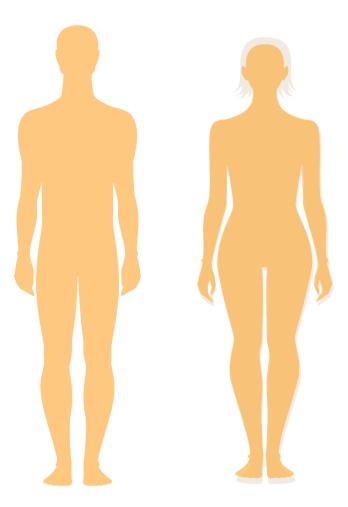
Medications

- Stool softeners
- Laxatives
- Fiber

Optum

Integumentary system

- Pressure wounds
- Healing injury or surgical wounds



Medications

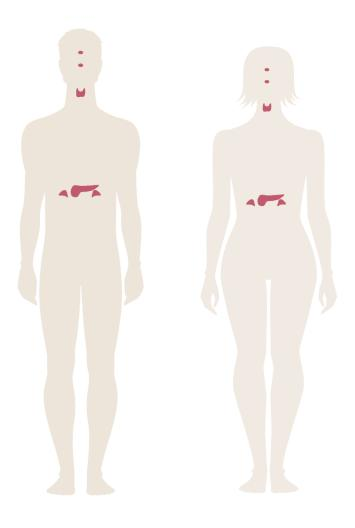
- Topical skin protectants
- Antibiotics

Optum

Endocrine system

Pituitary injury

- Growth hormone deficiency
- Syndrome of inappropriate antidiuretic hormone (SIADH)
- Cerebral salt wasting
- Diabetes insipidus
- Other hormonal abnormalities



Medications

- Hormone replacement
- DDVAP
- Demeclocycline
- Hydrocortisone

Optum

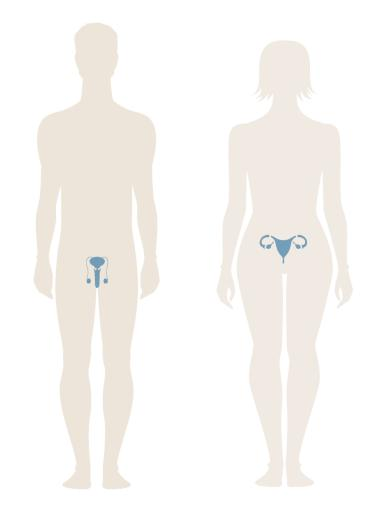
Reproductive system

Sexual dysfunction

- Libido
- Strained relationships
- Risks for unsafe sexual activity
- Behavioral
- Impulsivity
- Impaired decision making
- Pregnancy

Medications

- Hormone replacement therapy
- Birth control



Optum

Immune system

- Systemic immune suppression
- Infection risks
- Evaluation of fever

Medications

• Antibiotics





CE credits are only available for those who qualify during the LIVE version of this webinar held from 2:00-3:00 p.m. ET on 06/08/2022.

Brain injury treatment

Recommended treatment for concussion



Physical and cognitive rest with limited activity of the following

- Television
- Computer
- Video games
- Cognitively demanding work

Symptom management



Non-pharmacologic

- Counseling
- Education (patient and family)

Pharmacologic

- Antidepressants
- Non-opioid analgesics (acetaminophen)

Optum

© 2022 Optum, Inc. All rights reserved.

P_x

Patients and family members should

- Monitor for post-concussive symptoms, which may not occur until days later
- Getting plenty of rest and sleep to help the brain heal
- Gradually return to their usual routine only after patients start to feel better

Source: https://www.cdc.gov/traumaticbraininjury/pdf/tbi_clinicians_factsheet-a.pdf

How long should a patient rest after concussion

- Patient-specific
- Avoid excessive rest if not indicated

Resuming activities encouraged as long as they do not

- Worsen concussion symptoms
- Increase the risk for another concussion



https://www.psychologytoday.com/us/blog/brain-trauma/201612/rest-or-no-rest-after-concussion

Optum


Treatment for moderate to severe TBIs

- Medical stabilization
- Acute inpatient rehabilitation
 - Interdisciplinary
 - Secure units vs. restraints
 - Family training
 - Length of stay
 - Functional recovery



Discharge planning

- Follow-up providers
- Medications (including administration)
- Nutrition
- Durable medical equipment (DME)
- Transportation
- Home modifications
- Rehabilitation
- Neuropsychology
- Safety
- Vocational



Equipment and modifications



Mobility equipment

(i.e., medical devices, DME)

- Cane/walker
- Bracing
- Wheelchairs
 - Manual
 - Power
 - Safety considerations with cognition impairment
 - PT or OT + physician evaluation



Home modifications


- Ramp
- Widening of doorways
- Safety considerations



- Driving
 - Return to driving programs
 - Vehicle modifications
 - Transport vans
- Vocational
- Recreational

Post-discharge rehabilitation


- Memory
- Attention
- Problem solving
- Speech and swallow
- Range of motion
- Strengthening
- Balance
- Coordination
- Ambulation
- Community reintegration
- Vocational



Optum

The new normal

- Ongoing safety needs
- Community reintegration
- Psychological support and counseling
- Long-term medication and therapy requirements



Post-concussive syndrome

Post-concussive syndrome (PCS) symptoms

- Headache
- Dizziness
- Fatigue
- Irritability
- Impaired memory, attention, concentration and learning
- Insomnia
- Decreased tolerance to noise and light



Diagnosis of PCS

- Symptoms and their duration
 - -Presence of at least three symptoms
 - -Symptoms appearing within the first week after injury
 - -Symptoms persisting for several weeks to three months after injury
- Greater duration of LOC or PTA makes likelihood of PCS greater
- 50% of patients at one month and 15% of patients at one year
- Greater in females than in males
- Increasing age is a risk factor
- Worse with dizziness and continued pain
- Persistent post-concussive syndrome (PPCS)
 - -More prolonged symptoms
 - -Six months to more than one year

Distinguishing PCS from other comorbidities

- Depression
- Posttraumatic stress disorder
- Substance abuse
- Suicidality

https://www.healthquality.va.gov/guidelines/Rehab/mtbi/mTBICPGClinicianSummary50821816.pdf

Treatment of PCS

Ŗ

Pharmacologic

- Non-opioid analgesics for headaches
- Avoid overuse of over-the-counter headache medicines
- Anticonvulsants
- Antidepressants
- Beta blockers (anti-hypertensive medications)
- Anti-emetics for nausea
- Antidepressants and anxiolytics for mood disturbance



Non-pharmacologic

- Education
- Limited cognitive rest
- Psychological counseling
- Neurocognitive testing and treatment
- Cognitive behavioral therapy
- Symptom specific treatments
- Vestibular rehabilitation
- Physical therapy
- Vision therapy

Prognosis of post-concussive syndrome

Post-concussion symptom scale (PCSS)

- Initial symptom burden
- Symptoms ranked 1 from 6 by severity
- 86% of patients with PCSS < 13 had their symptoms resolve within 28 days
- 65% of patients with PCSS of ≥ 13 had prolonged symptoms

Most concussions resolve in one week

95% recover in three to twelve months

Name:	Age/DOB:							Date of Injury:													
	Post Concussion Symptom Scale																				
SYMPTOMS		No symptoms"0"Moderate "3"Severe"6"																			
								Tiı	ne	aft	er	Coi	ncu	ssion							
	Days/Hrs							D	Days/Hrs						Days/Hrs						
Headache	0	1	2	3	4	5	6	0	1	2	3	4	5	6	0	1	2	3	4	5	6
Nausea	0	1	2	3	4	5	6	0	1	2	3	4	5	6	0	1	2	3	4	5	6
Vomiting	0	1	2	3	4	5	6	0	1	2	3	4	5	6	0	1	2	3	4	5	6
Balance problems	0	1	2	3	4	5	6	0	1	2	3	4	5	6	0	1	2	3	4	5	6
Dizziness	0	1	2	3	4	5	6	0	1	2	3	4	5	6	0	1	2	3	4	5	6
Fatigue	0	1	2	3	4	5	6	0	1	2	3	4	5	6	0	1	2	3	4	5	6
Trouble falling to sleep	0	1	2	3	4	5	6	0	1	2	3	4	5	6	0	1	2	3	4	5	6
Excessive sleep	0	1	2	3	4	5	6	0	1	2	3	4	5	6	0	1	2	3	4	5	6
Loss of sleep	0	1	2	3	4	5	6	0	1	2	3	4	5	6	0	1	2	3	4	5	6
Drowsiness	0	1	2	3	4	5	6	0	1	2	3	4	5	6	0	1	2	3	4	5	6
Light sensitivity	0	1	2	3	4	5	6	0	1	2	3	4	5	6	0	1	2	3	4	5	6
Noise sensitivity	0	1	2	3	4	5	6	0	1	2	3	4	5	6	0	1	2	3	4	5	6
Irritability	0	1	2	3	4	5	6	0	1	2	3	4	5	6	0	1	2	3	4	5	6
Sadness	0	1	2	3	4	5	6	0	1	2	3	4	5	6	0	1	2	3	4	5	6
Nervousness	0	1	2	3	4	5	6	0	1	2	3	4	5	6	0	1	2	3	4	5	6
More emotional	0	1	2	3	4	5	6	0	1	2	3	4	5	6	0	1	2	3	4	5	6
Numbness	0	1	2	3	4	5	6	0	1	2	3	4	5	6	0	1	2	3	4	5	6
Feeling "slow"	0	1	2	3	4	5	6	0	1	2	3	4	5	6	0	1	2	3	4	5	6
Feeling "foggy"	0	1	2	3	4	5	6	0	1	2	3	4	5	6	0	1	2	3	4	5	6
Difficulty concentrating	0	1	2	3	4	5	6	0	1	2	3	4	5	6	0	1	2	3	4	5	6
Difficulty remembering	0	1	2	3	4	5	6	0	1	2	3	4	5	6	0	1	2	3	4	5	6
Visual problems	0	1	2	3	4	5	6	0	1	2	3	4	5	6	0	1	2	3	4	5	6
TOTAL SCORE																					

Meehan WP 3rd, Mannix R, Monuteaux MC, Stein CJ, Bachur RG. Early symptom burden predicts recovery after sport-related concussion. Neurology. 2014 Nov 7.

Optum

Second Impact Syndrome

- Second brain injury before resolution of first
- Rapid onset of potentially severe neurological symptoms
- Caused by problem with regulation of the brain's vasculature
- Increased pressure within the skull
- Can be fatal

Cuccurullo, Sara J. Physical Medicine and Rehabilitation Board Review. 3rd ed. New York: Demos Medical, 2015. Pages 94-97.

© 2022 Optum, Inc. All rights reserved.

CE credits are only available for those who qualify during the LIVE version of this webinar held from 2:00-3:00 p.m. ET on 06/08/2022.

Potential long-term effects of concussion

Alzheimer's Dementia

Accelerated brain atrophy in patients with concussion who are at risk for dementia

Parkinson's Disease

In military personnel, mild TBI (concussion) was associated with a 56% increased risk of Parkinson's Disease

Jasmeet P. Hayes, Mark W. Logue, Naomi Sadeh, Jeffrey M. Spielberg, Mieke Verfaellie, Scott M. Hayes, Andrew Reagan, David H. Salat, Erika J. Wolf, Regina E. McGlinchey, William P. Milberg, Annjanette Stone, Steven A. Schichman, Mark W. Miller. Mild traumatic brain injury is associated with reduced cortical thickness in those at risk for Alzheimer's disease. Brain, 2017.

Raquel C. Gardner, Amy L. Byers, Deborah E. Barnes, Yixia Li, John Boscardin, Kristine Yaffe. Mild TBI and risk of Parkinson disease. Neurology Apr 2018



Optum

© 2022 Optum, Inc. All rights reserved.

CE credits are only available for those who qualify during the LIVE version of this webinar held from 2:00-3:00 p.m. ET on 06/08/2022.

Research and development

Diagnostic

- Blood tests to determine brain injury
- Devices to determine if additional brain imaging is needed

Medications

- Medications to decrease secondary injury
- Medications to promote neural tissue recovery

Source: https://www.ninds.nih.gov/Current-Research/Focus-Research/Focus-Traumatic-Brain-Injury

Thank you!

You will receive an email from the CEU Institute on our behalf within 48 hours after the webinar. This email will contain a link that you will use to submit for your CE credits. (Make sure you check your junk mail!)

You must complete this task within 72 hours.

CE credits for this course are administered by the CEU Institute. If you have any issues or questions regarding your credits, please contact rosters@ceuinstitute.net.

© 2022 Optum, Inc. All rights reserved.

CE credits are only available for those who qualify during the LIVE version of this webinar held from 2:00-3:00 p.m. ET on 06/08/2022.



Optum is a registered trademark of Optum, Inc. in the U.S. and other jurisdictions. All other brand or product names are the property of their respective owners. Because we are continuously improving our products and services, Optum reserves the right to change specifications without prior notice. Optum is an equal opportunity employer.